

JOURNAL OF INNOVATION INFORMATION **TECHNOLOGY AND APPLICATION**

Volume 5 No. 1 June 2023

Penerbit

Pusat Penelitian dan Pengabdian Masyarakat (P3M) Jalan Dr.Soetomo No.01 Sidakaya, Cilacap, Indonesia Telp: (0282) 533329 Email: jinita.ejournal@pnc.ac.id





Journal of Innovation Information Technology and Application (JINITA)

Volume 5, No. 1, June 2023

DAFTAR ISI

1 - 11	Company Profile Application System at PT. Powerkerto Wahyu Keprabon Using Scrum Method Andriawan Firmansyah, Bita Parga Zen
12 - 21	Monitoring System for Hazardous Gas in Landfill Site Based on Internet of Things Sugeng Purwantoro E.S.G.S, Wenda Novayani, Raviqa Sandra Putri
22 - 31	Automatic Screen Reader Using JITBIT for Sending Message on WhatsApp Messenger Alam Rahmatulloh, Faisal Muhammad Dzikry, Rahmi Nur Shofa, Randi Rizal
32 - 42	Decision Support System for Selecting Exemplary Students with Simple Additive Weighting Method Nurahman Nurahman, Minarni Minarni, Nindi Ernawati Nindi Ernawati, Nadia Sari Nadia Sari
43 – 51	Exploring the Intersection of Software Engineering and Mobile Technology from 2010 to 2021: A Review of Recent Research S M Nazmuz Sakib
52 – 64	Exploring the Implication of ChatGPT AI for Business: Efficiency and Challenges Md Arman, Umama Rashid Lamiya
65 – 73	Spatial Analysis of Flood Prone Areas in Fena Leisela Subdistrict, Buru Regency Philia Christi Latue
74 – 82	Analysis of Vegetation Index in Ambon City Using Sentinel-2 Satellite Image Data with Normalized Difference Vegetation Index (NDVI) Method based on Google Earth Engine Heinrich Rakuasa, Daniel Anthoni Sihasale
83 – 96	Towards automatic Maude specifications generation from C functions Fateh Boutekkouk



Journal of Innovation Information Technology and Application



Journal Page is available to https://ejournal.pnc.ac.id/index.php/jinita

Company Profile Application System at PT. Powerkerto Wahyu Keprabon Using Scrum Method

Andriawan Firmansyah¹, <mark>Bita Parga Zen*2</mark>

^{1,2} Program Studi Teknik Informatika, Institut Teknologi Telkom Purwokerto, Purwokerto, Jawa Tengah email: 19102065@ittelkom-pwt.ac.id, *2 bita@ittelkom-pwt.ac.id

ARTICLE INFO

Article history: Received 30 November 2022 Revised 16 March 2023

Revised 16 March 2023 Accepted 13 April 2023 Available online 26 June 2023

Keywords:

Company Profile Website Agile Method Scrum Model

IEEE style in citing this article:

A. Firmansyah and B. P. Zen, "Company Profile Application System at PT. Powerkerto Wahyu Keprabon Using Scrum Method," Journal of Innovation Information Technology and Application (JINITA), pp. 1–11, Jun. 2023.

ABSTRACT

Company Profile is a document that serves to introduce a company in written form, containing information about the company's history, vision and mission, values, business objectives, and the products or services provided. PT. Powerkerto Wahyu Keprabon, located in Purwokerto, currently does not have a company profile website, causing difficulties for the public in finding or obtaining information about the company's profile and activities. This has become one of the factors hindering the company's expansion of its target market. The researcher implemented the Agile Scrum method in developing the Company Profile application for PT. Powerkerto Wahyu Keprabon based on a website platform. The website for the company profile of PT. Powerkerto Wahyu Keprabon includes several features such as login/register, news/article section, job application for users, company profile, and a gallery showcasing company activities. The implementation of the website for PT. Powerkerto Wahyu Keprabon's company profile will make it easier for the public to get to know the company and learn about its services or products.

1. INTRODUCTION

Technology has rapidly advanced in its time, especially in the modern era, where it has become an integral part of human life, used in various aspects of life, including information transmission [1]. The field of information technology serves as a bridge for information transmission. Its rapid development has brought significant benefits and positive impacts to society. The use of information technology is not limited to the general public but also extends to government agencies and organizations, becoming an essential requirement, particularly for presenting a company to the public and supporting product marketing efforts [2]. One tool that companies can utilize to communicate information is by creating a company profile website. A company profile is a specific type of public relations (PR) product that provides standardized information about a company, enabling businesses to choose the information they wish to openly and honestly convey to the public [3].

PT. Powerkerto Wahyu Keprabon is a company engaged in the digital marketing ecosystem, serving both domestic and international markets and customers from around the world. PT. Powerkerto Wahyu Keprabon provides various services and products such as consulting services, website and application development, and many other services and products.

The company, PT. Powerkerto Wahyu Keprabon, has ambitions to continuously improve its performance and strive to expand its target market coverage. Currently, PT. Powerkerto Wahyu Keprabon, located in Purwokerto, does not have a company profile website, causing difficulties for the public in searching for and obtaining information about the company's profile and its activities. This has become one of the factors hindering the company's efforts to expand its target market coverage.

Based on the issues mentioned above, the researcher has prepared an internship report with the theme: Frontend Developer in the creation of the company profile website for PT. Powerkerto Wahyu Keprabon. This website will be used by the company to convey all relevant information about the company.

2. RESEARCH METHOD

In carrying out the design and development of the research on the company profile website for PT. Powerkerto Wahyu Keprabon, the researcher started the study by going through several processes and stages that needed to be carried out. These included creating a flow for each user, depicted through a user flowchart. The researcher also conducted a literature study on the Agile Scrum method to gain a better understanding of the design and project management process.

Next, the implementation process involved translating the website design into coding. In this process, the researcher utilized technology and supporting tools, including the use of a framework. A framework is a program structure that allows developers to easily build a website and facilitates changes to the website, making it reusable for similar applications or websites. The choice of the framework was based on specifications and requirements, selecting a technology that enables rapid application development with high-quality standards for large-scale applications.

The framework used by the researcher in developing the company profile website was Laravel 9, along with the Livewire library as a supporting tool for designing a reactive and dynamic user interface. The utilization of these frameworks and libraries facilitated the researcher in the design and development of the company profile website. With the presence of the company profile website, the company's challenge of expanding its target market coverage can be addressed, while also providing easier access for the general public to find information about PT. Powerkerto Wahyu Keprabon.

2.1. Agile Scrum Method

Tahapan penggunaan metode penelitian dalam suatu penelitian diperlukan agar tercapainya hasil sesuai yang diharapkan. Peneliti mengimplementasikan metode Agile Scrum dalam pembuatan aplikasi Company Profile PT. Powerkerto Wahyu Keprabon berbasis website. Metode Agile itu sendiri dalam prosesnya sering menggunakan model spiral dimana setiap prosesnya menerapkan serangkaian revisi dan iterasi.

Product Backing Sprint Planering Bysint Backing Sprint 1 - 4 Week Sprint 1 - 4 Week Final Planering Sprint Backing Final Planering Sprint Backing Sprint Backing

The Agile - Scrum Framework

Figure 1. Agile Scrum Method

There are several stages carried out by researchers in developing a Company Profile website using the Agile Scrum method which can be seen in Figure 1.

2.1.1. User Story

In this stage, an analysis of system requirements is conducted, which includes gathering the necessary data for software development, such as user names and the desired features of the system. Analyzing system requirements can be done through various methods, including client interviews, team

discussions, and more. During the User Story phase, the researcher engaged in discussions with the company, specifically with the company manager, to determine the functional requirements and user needs for developing the Company Profile website. Additionally, an analysis was performed on the previously gathered data.

2.1.2. Product Backlog

In the product backlog stage, the aim is to categorize the client's requirements and determine the goals of developing the system. This stage will result in several points derived from the analysis of system requirements gathered during the User Story phase, including user roles in the system, system processes, system activities, and the system's structure. To execute this stage, the researcher creates a list of various requirements that should be included in the Company Profile website. During the compilation of the requirement list, the researcher prioritizes which requirements are of utmost importance in website development. The prioritization is divided into two categories: "high priority," which represents requirements that must be implemented first, and "important priority," which signifies requirements to be addressed after the "high priority" ones have been completed. The sequence of requirements with high priority can be seen in Table 1.

No Need priorities User general can log in and register 1 important priority The user admin can log in 2 important priority Displays the company profile on the general 3 important priority user page Displays the company owner's profile on the 4 high priority general user page Displays company employee profiles on the 5 high priority general user page Displays products from the company on the 6 important priority general user page 7 Displays news on the general user page high priority Displays the company gallery on the general 8 high priority user page Displays the company's carrier page on the 9 important priority general user page General users can input data on the applying 10 important priority 11 Admin users can add company product data high priority 12 Admin users can add news data important priority 13 Admin users can add job vacancy data important priority Admin users can view data from applying 14 important priority for general user jobs

Table 1. Product Backlog

2.1.3. Sprint Backlog

The sprint backlog stage is carried out based on the analysis of requirements conducted in the product backlog phase. This stage is performed by the researcher to determine the duration of the website development process for the Company Profile. The aim is to ensure that the process is carried out quickly and accurately, in line with the previously arranged product backlog, so that the conceptual design can be created clearly. During the development process of the Company Profile website, the researcher has allocated a two-month time frame provided by the company, with a daily working hours of 8 hours.

2.1.4. Sprint

At this stage, the work of creating a system with features according to the results of the sprint backlog stage is carried out with a maximum duration of one month [11]. In the implementation of the sprint stages, the researcher carried out 3 parts of the work namely:

- 1. Sprint planning meeting, where at this stage the researcher and the team gather to discuss and identify the tasks of each according to the features previously identified at the backlog stage.
- 2. Sprint, where the researcher designs the system according to the task given at the previous stage until it is finished.
- 3. Sprint review, This stage is performed after the completion of the first sprint. Here, the researcher will demonstrate the results of the tasks that have been completed.
- 4. Sprint retrospective. The sprint phase is carried out when the researcher has completed the sprint process or task execution process. In this phase, the researcher will present the results of their work and can also provide opinions or evaluations regarding the previous work process.

2.1.5. Daily Scrum

Daily activity checks will be conducted regularly to determine what tasks will be done and what tasks have been completed, as well as to identify any obstacles that arise during the software development process [12]. The researcher carries out this stage every day during the sprint phase with the aim of keeping the company informed about the progress of the researcher's work and identifying any challenges encountered during the system development process. Subsequently, the researcher receives evaluations and suggestions from the company to be implemented in the next development process.

2.2. User Flow Design

The initial process conducted by the researcher is the creation of user flows for each website user, which is done in the researcher's first sprint. With the user flow, the researcher can easily understand the flow of each role and comprehend the functions within the website. There are four roles that can utilize the company profile website of PT. Powerkerto Wahyu Keprabon, including:

2.2.1 General User Flow

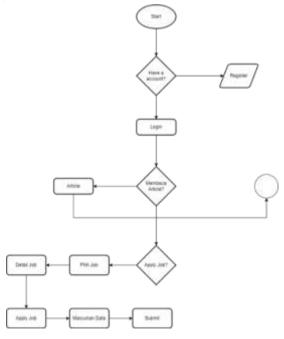


Figure 2. User Flow for General User

2.2.2 Staff User Flow

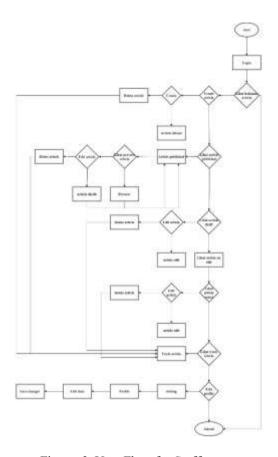


Figure 3. User Flow for Staff

2.2.3 Admin User Flow

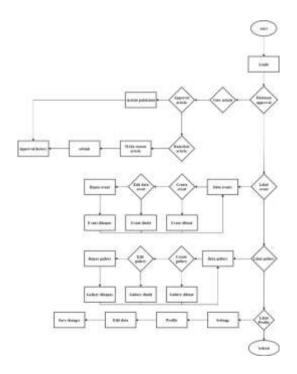


Figure 4. User Flow for Admin

2.2.4 Super Admin User Flow

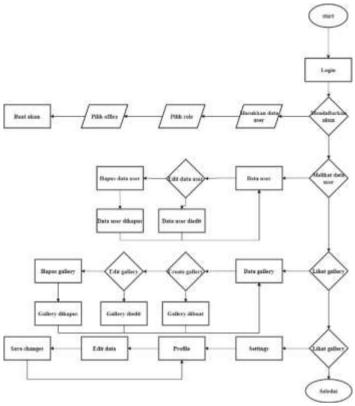


Figure 5. User Flow for Super Admin

2.3. Implementation of Coding

The process of implementing coding is carried out with the aim of transforming a process from a diagram representation into source code, ultimately forming a usable website. The implementation of coding is done using Laravel 9 framework as the main programming language for developing this website, and Visual Studio Code as the text editor used to write the source code based on the prototype design created by the UI/UX team.

After understanding the design, the researcher proceeds to prepare the supporting tools for the Laravel framework by installing the Livewire tools. Livewire is used to create a reactive and dynamic user interface for the website. In other words, Livewire allows the researcher to create components within Laravel, making it easier to implement coding and maintain well-organized code since these components are organized within the Livewire folder [13].

The researcher has a role in designing and developing the company profile website of PT. Powerkerto Wahyu Keprabon acts as a frontend developer, with their work located in the views and assets folders. In the views folder, the researcher further divides it into three sub-folders: the admin folder containing pages related to the admin, the Livewire folder which consists of components used on each page, and finally the pages folder which contains pages for general users. The folder structure of the PT. Powerkerto Wahyu Keprabon company profile website can be illustrated as follows:



Figure 6. The Structure of Company Profile Folder Website

3. RESULT AND DISCUSSION

An explanation of the results of the coding implementation is carried out with the aim of providing explanations as well as directions to users on how to use the web-based company profile application in accordance with the functions it performs. The explanation for using the company profile application between the Admin role and the General role is as follows:

3.1 Log in page

The Login page is a page that functions to be used as user authentication before continuing to enter the dashboard page according to the data registered on the registration page.



Figure 7. Display Results on User Login Page

3.2 HomePage

The HomePage page is the start page or front page of the company profile website where users can access the content on this page.



Figure 8. The Display of the Homepage

3.3 About Us Page

The About Us menu page provides information about the company regarding the company's vision and mission as well as the company's office address.



Figure 9. The Display of the About Us Page

3.4 Our People Page

On the Our People menu page, is a page that displays photos and divisions of each staff working at the company.



Figure 10. The Display of Our People Page

3.5 Commissionare & Director Page

Then on the Director page is a page that displays the profiles of the company's top officials.



Figure 11. The Display of Director Page

3.6 Services Page

On the Service page the company provides information about the services provided by the company.



Figure 12. The Display of Services Page

3.7 Products Page

The product page contains information about various products that have been made and developed by the company.



Figure 13. The Display of Product Page

3.8 News Page

The News page is a page where the company provides various kinds of news both from outside and from within the company. The news on this page is made directly by the company's own staff.

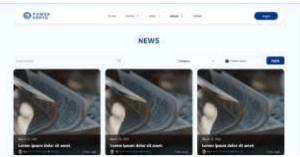


Figure 14. The Display of News Page

3.9 Gallery Page

On the Gallery page, the company displays the company's social media, namely Instagram and provides photos of company activities.



Figure 15. The Display of Galery Page

3.10 Career Page

The Career page is a page where general users can apply for jobs for job vacancies provided or needed by the company.



Figure 16. The Display of Career Page

3.11 Admin Dashboard Page

The page in the image above is the admin user dashboard page. Inside the admin page there is a sidebar with several menus in it, including:

- Dasboard
- Activity, including menu Statistic, Article, Approval, Event, Gallery, User
- Settings
- View as Public
- Logout

Admin users can also perform CRUD operations on articles and events held by the company.



Figure 17. The Display of Admin Dashboard Page

4. CONCLUSION

Based on the results of the analysis and discussion that have been described, the researcher draws the following conclusions The company profile website design, PT. Powerkerto Wahyu Keprabon can make it easier for the public to get to know more about the company as well as to find out what services or products are provided by the company and the company profile website of PT. Powerkerto Wahyu Keprabon provides information services in the form of news about the company as well as external news, enabling the public to easily search for and obtain information. This website also offers a job application service at PT. Powerkerto Wahyu Keprabon, making it easier for job seekers to submit their job applications to the company. This facilitates time efficiency for both job applicants and the company in the job application verification process.

ACKNOWLEDGEMENT


Praise and gratitude be to Allah SWT. The researcher would like to express immense gratitude to all those who have supported and assisted in the completion of this study, allowing it to be accomplished as expected.

BIBLIOGRAPHY

- [1] Y. Heriyanto, A. A. Qalban, and I. A. Mukaromah, "Pengembangan Metode Login Two Factor Authentication (2FA) untuk Keamanan Sistem Informasi Akademik," *Journal of Innovation Information Technology and Application (JINITA)*, vol. 4, no. 2, pp. 142–150, Dec. 2022.
- [2] H. R. Suhamo, N. Gunantara, and M. Sudarma, "Analisis Penerapan Metode Scrum Pada Sistem Informasi Manajemen Proyek Dalam Industri & Organisasi Digital," *Majalah Ilmiah Teknologi Elektro*, vol. 19, no. 2, p. 203, Dec. 2020, doi: 10.24843/mite.2020.v19i02.p12.
- [3] A. Hardiyansyah and B. P. Zen, "Design And Build Company Profile Website Bagaskara Art Store Wonosobo," *JDMSI*, vol. 4, no. 1, pp. 46–59, 2023.
- [4] A. Zulkifli and U. Rahmalisa, "Implementasi Framework Laravel pada Aplikasi Klinik Kecantikan Qatrunnada SkinCare," vol. 4, no. 1, 2022.
- [5] M. Utami, B. P. Zen, and Y. S. Rauna, "Developing a legal assistant website 'Notoaturan' using Waterfall method," SinkrOn, vol. 5, no. 2, pp. 229–238, Apr. 2021, doi: 10.33395/sinkron.v5i2.10902.
- [6] R. Apriandi and B. Parga Zen, "Aplikasi Terintegrasi Registrasi Torche Education Menggunakan Framework Django," Journal of Innovation Information Technology and Application (JINITA), vol. 4, no. 2, pp. 151–162, Dec. 2022, doi: 10.35970/jinita.v4i2.1644.
- [7] M. Zawaruddin Abdullah et al., "Rancang Bangun Sistem Informasi Akuntansi Berbasis Website menggunakan Framework Laravel (Studi kasus pada UKM Batik dan Bordir Desa Pakisaji Kabupaten Malang)," Jurnal Sains, Teknologi dan Industri, vol. 18, no. 1, pp. 49–56, 2020.
- [8] F. Nadhira, Moh. I. Wahyuddin, and R. T. K. Sari, "Penerapan Metode Agile Scrum Pada Rancangan SisIAM4," JURNAL MEDIA INFORMATIKA BUDIDARMA, vol. 6, no. 1, p. 560, Jan. 2022, doi: 10.30865/mib.v6i1.3525.
- [9] F. Nadhira, Moh. I. Wahyuddin, and R. T. K. Sari, "Penerapan Metode Agile Scrum Pada Rancangan SisIAM4," JURNAL MEDIA INFORMATIKA BUDIDARMA, vol. 6, no. 1, p. 560, Jan. 2022, doi: 10.30865/mib.v6i1.3525.
- [10] W. A. Prabowo and C. Wiguna, "Sistem Informasi UMKM Bengkel Berbasis Web Menggunakan Metode SCRUM," JURNAL MEDIA INFORMATIKA BUDIDARMA, vol. 5, no. 1, p. 149, Jan. 2021, doi: 10.30865/mib.v5i1.2604.
- [11] T. Setya Nugraha and R. Hardian, "Rancang Bangun Sistem Informasi Company Profile Dengan Menggunakan Metode Scrum Pada Pt. Hasna Satya Negara Berbasis Web Design And Build Company Profile Information System Using Scrum Method At Pt. Hasna Satya Negara Web-Based," *Jurnal Ilmiah Intech: Information Technology Journal of UMUS*, vol. 03, no. 02, pp. 171–179, 2021.
- [12] W. Warkim, M. H. Muslim, F. Harvianto, and S. Utama, "Penerapan Metode SCRUM dalam Pengembangan Sistem Informasi Layanan Kawasan," *Jurnal Teknik Informatika dan Sistem Informasi*, vol. 6, no. 2, Aug. 2020, doi: 10.28932/jutisi.v6i2.2711.
- [13] A. F. Daru, W. Adhiwibowo, and H. D. Anggara, "Penerapan Metode Rapid Aplication Development Untuk Mengembangkan Sistem Informasi Stok Barang Menggunakan Livewire Laravel," *JTIK*, vol. 12, no. 2, pp. 48–57, 2021.

Company Profile Application System at PT. Powerkerto Wahyu Keprabon Using Scrum Method

By Bita Parga Zen





Journal of Innovation Information Technology and Application



Journal Page is available to https://ejournal.pnc.ac.id/index.php/jinita

2

Company Profile Application System at PT. Powerkerto Wahyu Keprabon Using Scrum Method

Andriawan Firmansyah¹, Bita Parga Zen*²

1.2 Program Studi Teknik Informatika, Institut Teknologi Telkom Purwokerto, Purwokerto, Jawa Tengah

email! 19102065@ittelkom-pwt.ac.id, *2 bi ta@ittelkom-pwt.ac.id



ARTICLE INFO

Article history: Received 30November 2022 Revised 16 March 2023 Accepted 13 April 2023

Ava ila ble online 26 June 2023

Company Profile Website Agile Method Scrum Model

IEEE style in citing this

A. Firmansyah and B. P. Zen, "Company Profile Application System at PT. Powerkerto Wahyu Keprabon Using Scrum Method," Journal of Innovation Information Technology and Application (JINITA), pp. 1–11, Jun. 2023.

5 ABSTRACT

Company Profile is a document that serves to introduce a company in written form, containing information about the company's history, vision and mission, values, business objectives, and the products or services provided. PT. Powerkerto Wahyu Keprabon, located in Purwokerto, currently does not have a company profile website, causing difficulties for the public in finding or obtaining information about the company's profile and activities. This has become one of the factors hindering the company's expansion of its target market. The researcher implemented the Agile Scrum method in developing the Company Profile application for PT. Powerkerto Wahyu Keprabon basedon a website platform. The website for the company profile of PT. Powerkerto Wahyu Keprabon includes several features such as login/register, news/article section, job application for users, company profile, and a gallery showcasing company activities. The implementation of the website for PT. Powerkerto Wahyu Keprabon's company profile will make it easier for the public to get to know the company and learn about its services or products.

1. INTRODUCTION

Technology has rapidly advanced in its time, especially in the modern era, where it has become an integral part of human life, used in various aspects of life, including information transmission [1]. The field of information technology serves as a bridge for information transmission. Its rapid development has brought significant benefits and positive impacts to society. The use of information technology is not limited to the general public but also extends to government agencies and organizations, becoming an essential requirement, particularly for presenting a company to the public and supporting product marketing efforts [2]. One tool that companies can utilize to communicate information is by creating a company profile website. A company profile is a specific type of public relations (PR) product that provides standardized information about a company, enabling businesses to choose the information they wish to openly and honestly convey to the public [3].

PT. Powerkerto Wahyu Keprabon is a company engaged in the digital marketing ecosystem, serving both domestic and international markets and customers from around the world. PT. Powerkerto Wahyu Keprabon provides various services and products such as consulting services, website and application development, and many other services and products.

The company, PT. Powerkerto Wahyu Keprabon, has ambitions to continuously improve its performance and strive to expand its target market coverage. Currently, PT. Powerkerto Wahyu Keprabon, located in Purwokerto, does not have a company profile website, causing difficulties for the public in searching for and obtaining information about the company's profile and its activities. This has become one of the factors hindering the company's efforts to expand its target market coverage.

Based on the issues mentioned above, the researcher has prepared an internship report with the theme: Frontend Developer in the creation of the company profile website for PT. Powerkerto Wahyu Keprabon. This website will be used by the company to convey all relevant information about the company.

2. RESEARCH METHOD

In carrying out the design and development of the research on the company profile website for PT. Powerkerto Wahyu Keprabon, the researcher started the study by going through several processes and stages that needed to be carried out. These included creating a flow for each user, depicted through a user flowchart. The researcher also conducted a literature study on the Agile Scrum method to gain a better understanding of the design and project management process.

Next, the implementation process involved translating the website design into coding. In this process, the researcher utilized technology and supporting tools, including the use of a framework. A framework is a program structure that allows developers to easily build a website and facilitates changes to the website, making it reusable for similar applications or websites. The choice of the framework was based on specifications and requirements, selecting a technology that enables rapid application development with high-quality standards for large-scale applications.

The framework used by the researcher in developing the company profile website was Laravel 9, along with the Livewire library as a supporting tool for designing a reactive and dynamic user interface. The utilization of these frameworks and libraries facilitated the researcher in the design and development of the company profile website. With the presence of the company profile website, the company's challenge of expanding its target market coverage can be addressed, while also providing easier access for the general public to find information about PT. Powerkerto Wahyu Keprabon.

2.1. Agile Scrum Method

Tahapan penggunaan melade penelitian dalam suatu penelitian diperlukan agar tercapainya hasil sesuai yang diharapkan. Peneliti mengimplementasikan metode Agile Scrum dalam pembuatan aplikasi Company Profile PT. Powerkerto Wahyu Keprabon berbasis website. Metode Agile itu sendiri dalam prosesnya sering menggunakan model spiral dimana setiap prosesnya menerapkan serangkaian revisi dan iterasi.

Treated Backing Sprint Planning Sprint Backing Spri

The Agile - Scrum Framework

Figure 1. Agile Scrum Method

There are several stages carried out by researchers in developing a Company Profile website using the Agile Scrum method which can be seen in Figure 1.

2.1.1. User Story

In this stage, an analysis of system requirements is conducted, which includes gathering the necessary data for software development, such as user names and the desired features of the system. Analyzing system requirements can be done through various methods, including client interviews, team

discussions, and more. During the User Story phase, the researcher engaged in discussions with the company, specifically with the company manager, to determine the functional requirements and user needs for developing the Company Profile website. Additionally, an analysis was performed on the previously gathered data.

2.1.2. Product Backlog

In the product backlog stage, the aim is to categorize the client's requirements and determine the goals of developing the system. This stage will result in several points derived from the analysis of system requirements gathered during the User Story phase, including user roles in the system, system processes, system activities, and the system's structure. To execute this stage, the researcher creates a list of various requirements that should be included in the Company Profile website. During the compilation of the requirement list, the researcher prioritizes which requirements are of utmost importance in website development. The prioritization is divided into two categories: "high priority," which represents requirements that must be implemented first, and "important priority," which signifies requirements to be address after the "high priority" ones have been completed. The sequence of requirements with high priority can be seen in Table 1.

Table 1. Product Backlog

No	Need	priorities
1	User general can log in and register	important priority
2	The user admin can log in	important priority
3	Displays the company profile on the general user page	important priority
4	Displays the company owner's profile on the general user page	high priority
5	Displays company employee profiles on the general user page	high priority
6	Displays products from the company on the general user page	important priority
7	Displays news on the general user page	high priority
8	Displays the company gallery on the general user page	high priority
9	Displays the company's carrier page on the general user page	important priority
10	General users can input data on the applying job page	important priority
11	Admin users can add company product data	high priority
12	Admin users can add news data	important priority
13	Admin users can add job vacancy data	important priority
14	Admin users can view data from applying for general user jobs	important priority

2.1.3. Sprint Backlog

The sprint backlog stage is carried out based on the analysis of requirements conducted in the product backlog phase. This stage is performed by the researcher to determine the duration of the website development process for the Company Profile. The aim is to ensure that the process is carried out quickly and accurately, in line with the previously arranged product backlog, so that the conceptual design can be created clearly. During the development process of the Company Profile website, the researcher has allocated a two-month time frame provided by the company, with a daily working hours of 8 hours.

2.1.4. Sprint

At this stage, the work of creating a system with features according to the results of the sprint backlog stage is carried out with a maximum duration of one month [11]. In the implementation of the sprint stages, the researcher carried out 3 parts of the work namely:

- Sprint planning meeting, where at this stage the researcher and the team gather to discuss and identify the tasks of each according to the features previously identified at the backlog stage.
- Sprint, where the researcher designs the system according to the task given at the previous stage until it is finished.
- 3. Sprint review, This stage is performed after the completion of the first sprint. Here, the researcher will demonstrate the results of the tasks that have been completed.
- 4. Sprint retrospective. The sprint phase is carried out when the researcher has completed the sprint process or task execution process. In this phase, the researcher will present the results of their work and can also provide opinions or evaluations regarding the previous work process.

2.1.5. Daily Scrum

Daily activity checks will be conducted regularly to determine what tasks will be done and what tasks have been completed, as well as to identify any obstacles that arise during the software development process [12]. The researcher carries out this stage every day during the sprint phase with the aim of keeping the company informed about the progress of the researcher's work and identifying any challenges encountered during the system development process. Subsequently, the researcher receives evaluations and suggestions from the company to be implemented in the next development process.

2.2. User Flow Design

The initial process conducted by the researcher is the creation of user flows for each website user, which is done in the researcher's first sprint. With the user flow, the researcher can easily understand the flow of each role and comprehend the functions within the website. There are four roles that can utilize the company profile website of PT. Powerkerto Wahyu Keprabon, including:

2.2.1 General User Flow

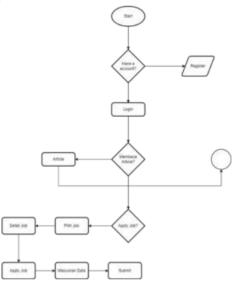


Figure 2. User Flow for General User

2.2.2 Staff User Flow

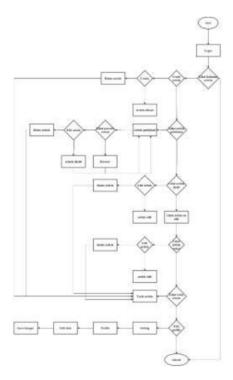


Figure 3. User Flow for Staff

2.23 Admin User Flow

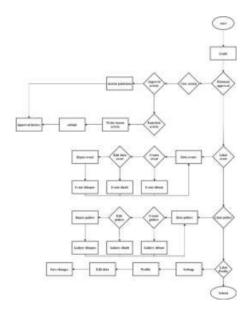


Figure 4. User Flow for Admin

2.2.4 Super Admin User Flow

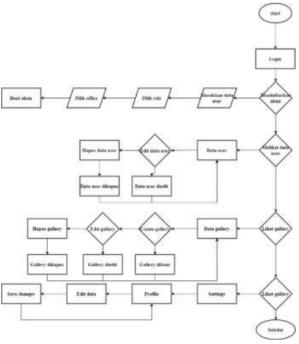


Figure 5. User Flow for Super Admin

2.3. Implementation of Coding

The process of implementing coding is carried out with the aim of transforming a process from a diagram representation into source code, ultimately forming a usable web site. The implementation of coding is done using Laravel 9 framework as the main programming language for developing this website, and Visual Studio Code as the text editor used to write the source code based on the prototype design created by the UI/UX team.

After understanding the design, the researcher proceeds to prepare the supporting tools for the Laravel framework by installing the Livewire tools. Livewire is used to create a reactive and dynamic user interface for the website. In other words, Livewire allows the researcher to create components within Laravel, making it easier to implement coding and maintain well-organized code since these components are organized within the Livewire folder [13].

The researcher has a role in designing and developing the company profile website of PT. Powerkerto Wahyu Keprabon acts as a frontend developer, with their work located in the views and assets folders. In the views folder, the researcher further divides it into three sub-folders: the admin folder containing pages related to the admin, the Livewire folder which consists of components used on each page, and finally the pages folder which contains pages for general users. The folder structure of the PT. Powerkerto Wahyu Keprabon company profile website can be illustrated as follows:



Figure 6. The Structure of Company Profile Folder Website

3. RESULT AND DISCUSSION

An explanation of the results of the coding implementation is carried out with the aim of providing explanations as well as directions to users on how to use the web-based company profile application in accordance with the functions it performs. The explanation for using the company profile application between the Admin role and the General role is as follows:

3.1 Log in page

The Login page is a page that functions to be used as user authentication before continuing to enter the dashboard page according to the data registered on the registration page.



Figure 7. Display Results on User Login Page

3.2 HomePage

The HomePage page is the start page or front page of the company profile website where users can access the content on this page.



Figure 8. The Display of the Homepage

3.3 About Us Page

 $The About Us\ menu\ page\ provides\ information\ about\ the\ company\ regarding\ the\ company's\ vision\ and\ mission\ as\ well\ as\ the\ company's\ office\ address.$



Figure 9. The Display of the About Us Page

3.4 Our People Page

On the Our People menu page, is a page that displays photos and divisions of each staff working at the company.



Figure 10. The Display of Our People Page

3.5 Commissionare & Director Page

Then on the Director page is a page that displays the profiles of the company's top officials.



Figure 11. The Display of Director Page

3.6 Services Page

On the Service page the company provides information about the services provided by the company.



Figure 12. The Display of Services Page

3.7 Products Page

 $The product page \ contains \ in formation about \ various \ products \ that \ have been \ made \ and \ developed \ by the \ company.$



Figure 13. The Display of Product Page

3.8 News Page

The News page is a page where the company provides various kinds of news both from outside and from within the company. The news on this page is made directly by the company's own staff.

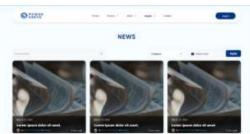


Figure 14. The Display of News Page

3.9 Gallery Page

On the Gallery page, the company displays the company's social media, namely Instagram and provides photos of company activities.



Figure 15. The Display of Galery Page

3.10 Career Page

The Career page is a page where general users can apply for jobs for job vacancies provided or needed by the company .



Figure 16. The Display of Career Page

3.11 Admin Dashboard Page

The page in the image above is the admin user dashboard page. Inside the admin page there is a sidebar with several menus in it, including:

- Dasboard
- Activity, including menu Statistic, Article, Approval, Event, Gallery, User
- Settings
- View as Public
- Logout

Admin users can also perform CRUD operations on articles and events held by the company.



Figure 17. The Display of Admin Dashboard Page

. CONCLUSION

Based on the results of the analysis and discussion that have been described, the researcher draws the following conclusions The company profile website design, PT. Powerkerto Wahyu Keprabon can make it easier for the public to get to know more about the company as well as to find out what services or products are provided by the company and the company profile website of PT. Powerkerto Wahyu Keprabon provides information services in the form of news about the company as well as external news, enabling the public to easily search for and obtain information. This website also offers a job application service at PT. Powerkerto Wahyu Keprabon, making it easier for job seekers to submit their job applications to the company. This facilitates time efficiency for both job applicants and the company in the job application verification process.

ACKNOWLEDGEMENT

Praise and gratitude be to Allah SWT. The researcher would like to express immense gratitude to all those who have supported and assisted in the completion of this study, allowing it to be accomplished as expected.

BIBLIOGRAPHY

- Y. Heriyanto, A. A. Qalban, and I. A. Mukaromah, "Pengembangan Metode Login Two Factor Authentication (2FA) untuk Keamanan Sistem Informasi Akademik," *Journal of Innovation Information Technology and Application (JINITA)*, vol. 4, no. 2, pp. 142–150, Dec. 2022.
- [2] H. R. Suharno, N. Gunantara, and M. Sudarma, "Analisis Penerapan Metode Scrum Pada Sistem Informasi Manajemen Proyek Dalam Industri & Organisa si Digital," *Majalah Ilmiah Teknologi Elektro*, vol. 19, no. 2, p. 203, Dec. 2020, doi: 10.24843/mite.2020.v19i02.p12.
- [3] A. Hardiyansyahand B.P. Zen, "Design And Build Company Profile Website Bagaskara Art Store Wonosobo," JDMSI, vol. 4, no. 1, pp. 46–59, 2023.
- [4] A. Zulkifli and U. Rahma lisa, "Implementasi Framework Lara velpada Aplika si Klinik Kecantikan Qatrunnada SkinCare," vol. 4, no. 1, 2022.
- [5] M. Utami, B. P. Zen, and Y. S. Rauna, "Developing a legal assistant website 'Notoaturan' using Waterfall method," SinkrOn, vol. 5, no. 2, pp. 229–238, Apr. 2021, doi: 10.33395/sinkron.v5i2.10902.
- [6] R. Apriandi and B. Parga Zen, "Aplikasi Terintegrasi Registrasi Torche Education Menggunakan Framework Django," Journal of Innovation Information Technology and Application (JINITA), vol. 4, no. 2, pp. 151–162, Dec. 2022, doi: 10.35970/jinita.v4i2.1644.
- [7] M. Zawa ruddin Abdullah et al., "Rancang Bangun Sistem Informasi Akuntansi Berbasis Website menggunakan Fra mework Lara vel (Studi kasus pada UKM Batik dan Bordir Desa Pakisaji Kabupaten Malang)," Jurnal Sains, Teknologi dan Industri, vol. 18, no. 1, pp. 49–56, 2020.
- [8] F. Nadhira, Moh. I. Wahyuddin, and R. T. K. Sari, "Penerapan Metode Agile Scrum Pada Rancangan SisIAM4," JURNAL MEDIA INFORMATIKA BUDIDARMA, vol. 6, no. 1, p. 560, Jan. 2022, doi: 10.30865/mib.v6il.3525.
- [9] F. Nadhira, Moh. I. Wahyuddin, and R. T. K. Sari, "Penerapan Metode Agile Scrum Pada Rancangan SisIAM4," JURNAL MEDIA INFORMATIKA BUDIDARMA, vol. 6, no. 1, p. 560, Jan. 2022, doi: 10.30865/mib.v6i1.3525.
- [10] W. A. Prabowo and C. Wiguna, "Sistem Informasi UMKM Bengkel Berbasis Web Menggunakan Metode SCRUM," JURNAL MEDIA INFORMATIKA BUDIDARMA, vol. 5, no. 1, p. 149, Jan. 2021, doi: 10.30865/mib.v5i1.2604.
- [11] T. Setya Nugraha and R. Hardian, "Rancang Bangun Sistem Informasi Company Profile Dengan Menggunakan Metode Scrum Pada Pt. Hasna Satya Negara Berbasis Web Design And Build Company Profile Information System Using Scrum Method At Pt. Hasna Satya Negara Web-Based," Jurnal Ilmiah Intech: Information Technology Journal of UMUS, vol. 03, no. 02, pp. 171–179, 2021.
- [12] W. Warkim, M. H. Muslim, F. Harvianto, and S. Utama, "Penerapan Metode SCRUM dalam Pengembangan Sistem Informasi Layanan Kawasan," *Jurnal Teknik Informatika dan Sistem Informasi*, vol. 6, no. 2, Aug. 2020, doi: 10.28932/jutisi.v6i2.2711.
- [13] A. F. Daru, W. Adhiwibowo, and H. D. Anggara, "Penerapan Metode Rapid Aplication Development Untuk Mengembangkan Sistem Informasi Stok Barang Menggunakan Livewire Laravel," JTIK, vol. 12, no. 2, pp. 48–57, 2021.

Company Profile Application System at PT. Powerkerto Wahyu Keprabon Using Scrum Method

ORIGINALITY REPORT

4%

SIMILARITY INDEX

PRIN	JARY	SOL	IRCES

- $\underset{\text{Internet}}{\text{ejournal.pnc.ac.id}} \\ \text{49 words} 2\%$
- 2 www.scilit.net 31 words 1 %
- Mohammed Arif, Jack Goulding, Farzad Pour Rahimian. "Promoting Off-Site Construction: Future Challenges and Opportunities", Journal of Architectural Engineering, 2012

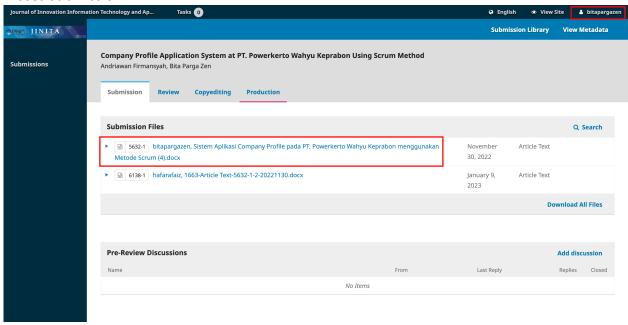
 Crossref
- Arief Darvin, Jeffry Kosasih, Stefanus, Novita Hanafiah. "Usability Evaluation of Learning Management System", 2021 1st International Conference on Computer Science and Artificial Intelligence (ICCSAI), 2021 Crossref
- journal.lembagakita.org 10 words < 1 %
- Submitted to Telkom University

 Your Indexed Documents

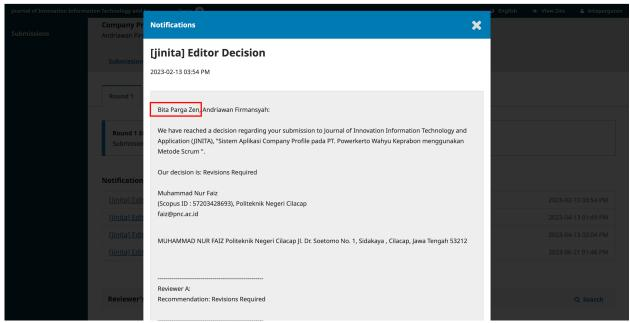
 8 words < 1%

EXCLUDE QUOTES ON EXCLUDE SOURCES OFF
EXCLUDE BIBLIOGRAPHY ON EXCLUDE MATCHES OFF

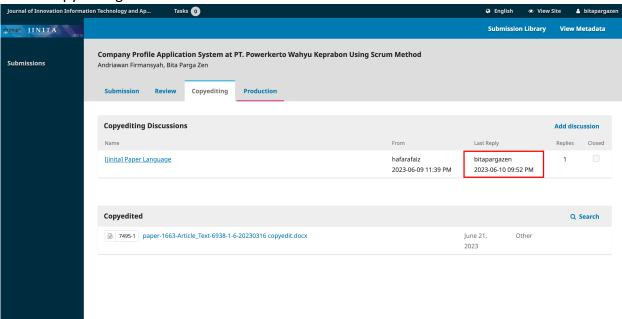
Proses Submission



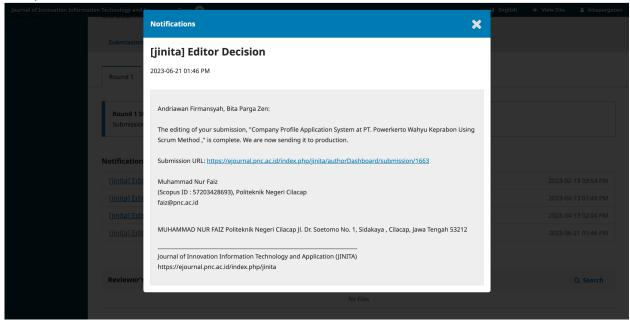
Proses Review



Proses Copyediting



Tahap Production



Bukti Naskah (tanda * sebagai korespondensi)

